PRODUCT MONOGRAPH

INCLUDING PATIENT MEDICATION INFORMATION

PrCINQAIRTM

Reslizumab Concentrate for solution for intravenous infusion 10 mg/mL vial

> Therapeutic Classification Interleukin-5 (IL-5) inhibitor

Distributed by: Teva Canada Limited. Toronto, Ontario M1B 2K9

Date of Approval: March 16, 2017

Manufactured for: Teva Canada Innovation Montreal, Quebec H2Z 1S8

Submission Control No: 202064

CINQAIR[™] is a trademark of Cephalon Inc., a member of the Teva Group; used under license.

Table of Contents

PART I: HEALTH PROFESSIONAL INFORMATION	3
SUMMARY PRODUCT INFORMATION	3
DESCRIPTION	3
INDICATIONS AND CLINICAL USE	3
CONTRAINDICATIONS	4
WARNINGS AND PRECAUTIONS	4
ADVERSE REACTIONS	6
DRUG INTERACTIONS	9
DOSAGE AND ADMINISTRATION	9
OVERDOSAGE	11
ACTION AND CLINICAL PHARMACOLOGY	12
STORAGE AND STABILITY	14
SPECIAL HANDLING INSTRUCTIONS	15
DOSAGE FORMS, COMPOSITION AND PACKAGING	15
PART II: SCIENTIFIC INFORMATION	16
PHARMACEUTICAL INFORMATION	16
CLINICAL TRIALS	18
TOXICOLOGY	23
REFERENCES	24
PART III: PATIENT MEDICATION INFORMATION	26

PrCINQAIRTM

Reslizumab

PART I: HEALTH PROFESSIONAL INFORMATION

SUMMARY PRODUCT INFORMATION

Route of	Dosage Form /	Clinically Relevant Nonmedicinal
Administration	Strength	Ingredients
Intravenous infusion	Concentrate for solution for intravenous infusion 100 mg in 10 mL vial	Sodium, sucrose, For a complete listing, see Dosage Forms, Composition, and Packaging section.

DESCRIPTION

CINQAIR[™] (reslizumab) is a humanized IgG4k monoclonal antibody that binds to human interleukin-5 (IL-5). Reslizumab has a molecular weight of approximately 147 kDa. Reslizumab is produced by recombinant DNA technology in a mammalian cell expression system.

INDICATIONS AND CLINICAL USE

CINQAIR[™] (reslizumab) is indicated as an add-on maintenance treatment of adult patients with severe eosinophilic asthma who:

- are inadequately controlled with medium-to-high-dose inhaled corticosteroids and an additional asthma controller(s) (eg, LABA) and
- have a blood eosinophil count of ≥ 400 cells/ μ L at initiation of the treatment.

CINQAIR[™] is not indicated for other eosinophilic conditions or for relief of acute bronchospasm or status asthmaticus (see WARNINGS AND PRECAUTIONS). CINQAIR[™] should be administered by a qualified healthcare professional who is experienced in the monitoring of signs and symptoms of hypersensitivity after administration of biologic agents and prepared to manage anaphylaxis that can be life-threatening (see WARNINGS AND PRECAUTIONS, Serious Warnings and Precautions Box, Anaphylaxis, and DOSAGE AND ADMINISTRATION).

Pediatrics (<18 years of age)

CINQAIR[™] is not indicated in patients less than 18 years of age (see WARNINGS AND PRECAUTIONS, Special Populations, Pediatrics).

Geriatrics (>65 years of age)

There are limited data available on the use of CINQAIR[™] in patients older than 65 years old (see WARNINGS AND PRECAUTIONS, Special Populations, Geriatrics; Pharmacokinetics, Special Populations).

CONTRAINDICATIONS

CINQAIR[™] (reslizumab) is contraindicated in patients with known hypersensitivity to reslizumab or any component of the formulation (see DOSAGE FORMS, COMPOSITION, AND PACKAGING).

WARNINGS AND PRECAUTIONS

Serious Warnings and Precautions

Anaphylaxis has occurred with CINQAIRTM infusion in asthma controlled studies. Anaphylaxis has occurred as early as the second dose of CINQAIRTM (see WARNINGS AND PRECAUTIONS, Anaphylaxis, and ADVERSE REACTIONS). Patients should be observed for an appropriate period of time during and after CINQAIRTM infusion; healthcare professionals should be prepared to manage anaphylaxis that can be life-threatening. Discontinue CINQAIRTM immediately if the patient experiences signs and symptoms of anaphylaxis (see WARNINGS AND PRECAUTIONS and DOSAGE AND ADMINISTRATION).

General

 $\operatorname{CINQAIR}^{^{\mathrm{TM}}}$ (reslizumab) should not be used for the treatment of acute bronchospasm or status asthmaticus. Patients should seek medical advice if their asthma remains uncontrolled or worsens after initiation of treatment with $\operatorname{CINQAIR}^{^{\mathrm{TM}}}$.

Anaphylaxis

Anaphylaxis to CINQAIRTM was reported in 0.19% (3/1611) of asthma patients (see ADVERSE REACTIONS). These events were observed during or within 20 minutes after completion of CINQAIRTM infusion and as early as the second dose of CINQAIRTM. Manifestations included dyspnea, decreased oxygen saturation, wheezing, vomiting, and skin and mucosal involvement, including urticaria. In all 3 cases, treatment was discontinued.

Anaphylaxis can be life-threatening. $CINQAIR^{TM}$ should be administered by healthcare professionals prepared to manage anaphylaxis. Patients should be monitored during and for an appropriate time after administration of $CINQAIR^{TM}$. If anaphylaxis occurs, stop administration of $CINQAIR^{TM}$ immediately and provide appropriate medical treatment.

CINQAIR[™] should be discontinued in patients who experience a serious hypersensitivity reaction to reslizumab or to any of the excipients (see CONTRAINDICATIONS).

The Teva Support SolutionsTM program has been established to facilitate the administration of CINQAIRTM. Teva Support SolutionsTM program is staffed by qualified healthcare professionals specially trained in the administration of CINQAIRTM infusions and are available across Canada. Information about the program can be obtained by calling Teva Canada Innovation at 1-855-514-8382.

Corticosteroid Reduction

No clinical studies have been conducted to assess reduction of maintenance corticosteroid dosages following administration of $CINQAIR^{TM}$. Do not discontinue systemic or inhaled corticosteroids abruptly upon initiation of therapy with $CINQAIR^{TM}$. Reductions in corticosteroid doses, if appropriate, should be gradual and performed under the supervision of a physician. Reduction in a corticosteroid dose may be associated with systemic withdrawal symptoms and/or unmask conditions previously suppressed by systemic corticosteroid therapy.

Parasitic (Helminth) Infection

Eosinophils may be involved in the immunological response to some helminth infections. Patients with known parasitic infections were excluded from participation in clinical studies. It is unknown if $CINQAIR^{TM}$ will influence the immune response against parasitic infections. Treat patients with pre-existing helminth infections before initiating $CINQAIR^{TM}$. If patients become infected while receiving treatment with $CINQAIR^{TM}$ and do not respond to anti-helminth treatment, discontinue treatment with $CINQAIR^{TM}$ until infection resolves.

Special Populations

Pregnant Women

No studies have been conducted with $CINQAIR^{TM}$ in pregnant women (see TOXICOLOGY). Monoclonal antibodies are transported across the placenta in a linear fashion as pregnancy progresses; therefore, any potential effect on the fetus is likely to be greater during the second and third trimester of pregnancy.

 $\operatorname{CINQAIR}^{^{\mathrm{TM}}}$ should be used during pregnancy only if the potential benefit to the mother justifies the potential risk to the fetus. Women should be advised to contact their physicians if they are planning to or become pregnant while receiving $\operatorname{CINQAIR}^{^{\mathrm{TM}}}$ and up to 5 months after treatment is stopped.

Nursing Women

It is not known whether reslizumab is present in human milk, and the effects of reslizumab on breastfed infant and on milk production are not known (see TOXICOLOGY). The developmental and health benefits of breastfeeding should be considered along with the mother's clinical need for CINQAIR[™] and any potential adverse effects on the breastfed child from CINQAIR[™] or on the underlying maternal condition (see TOXICOLOGY).

Fertility

There are no fertility data in humans. Nonclinical data do not suggest an effect on fertility with reslizumab treatment (see TOXICOLOGY).

Pediatrics (<18 years of age)

CINQAIR^{$^{\text{IM}}$} is not indicated in patients less than 18 years of age. There are limited clinical data in pediatric asthma patients 12 to less than 18 years of age, as 39 patients aged 12 to less than 18 years old were enrolled in the asthma controlled trials with CINQAIR^{$^{\text{IM}}$}.

The safety and efficacy of $CINQAIR^{TM}$ have not been studied in children less than 12 years of age.

Geriatrics (>65 years of age)

CINQAIRTM was evaluated in 122 patients aged 65 years and older with asthma in two 52-week exacerbation studies and two 16-week lung function studies. Based on available data, no dose adjustment of CINQAIRTM in geriatric patients is necessary (see ACTION AND CLINICAL PHARMACOLOGY, Pharmacokinetics, Special Populations, *Age, Gender, and Race/Ethnicity*).

Hepatic Impairment

CINQAIR[™] has not been studied in patients with hepatic impairment (see DOSAGE AND ADMINISTRATION and ACTION AND CLINICAL PHARMACOLOGY).

<u>Renal Impairment</u>

CINQAIR[™] has not been studied adequately in patients with severe renal impairment or end stage renal disease (see DOSAGE AND ADMINISTRATION and ACTION AND CLINICAL PHARMACOLOGY).

ADVERSE REACTIONS

Adverse Drug Reaction Overview

Overall, 2195 subjects received at least1 dose of CINQAIR^{TM}. The data described below reflect exposure to CINQAIR^{TM} in 1611 patients with asthma, including 1120 exposed for up to 16 weeks, 1006 exposed for at least 6 months, 759 exposed for at least 1 year, and 237 exposed for longer than 2 years.

The above referenced safety exposure for CINQAIRTM is derived from placebo-controlled asthma trials ranging from 15 to 52 weeks in duration (n=1131) and a single open-label safety trial including 480 new exposures in patients who were previously on placebo. Of the 1611 patients, 1596 received the 3 mg/kg dose, 1028 of whom were in the placebo-controlled trials. In the placebo-controlled asthma studies, the population studied was 12 to <76 years of age, 62% female, and 73% White.

The proportion of patients who discontinued due to any adverse event during the controlled clinical trials were 5% for both the 3 mg/kg CINQAIRTM and placebo groups. Anaphylactic reaction (3/1028 [<1%]) was the most common adverse reaction resulting in discontinuation in the 3 mg/kg CINQAIRTM group.

There were no adverse drug reactions with an incidence higher than 1%. Adverse drug reactions with an incidence <1% were anaphylaxis and myalgia (see Less Common Clinical Trial Adverse Drug Reactions (<1%)).

Clinical Trial Adverse Drug Reactions

Because clinical trials are conducted under very specific conditions, the adverse reaction rates observed in the clinical trials may not reflect the rates observed in practice and should not be compared to the rates in the clinical trials of another drug. Adverse drug reaction information from clinical trials is useful for identifying drug-related adverse events and for approximating rates.

Less Common Clinical Trial Adverse Drug Reactions (<1%)

The serious adverse reaction of anaphylactic reaction was reported and considered related to $CINQAIR^{TM}$ in 0.19% (3/1611) of asthma patients. All cases were reported during controlled asthma trials up to 52 weeks. These reactions were observed during or shortly after the completion of the second and twelfth infusion of $CINQAIR^{TM}$ and were fully resolved with treatment with no residual effect. Manifestations included dyspnea, decreased oxygen saturation, wheezing, vomiting, and skin and mucosal involvement, including urticaria. None of these patients had a positive anti-reslizumab antibody response. Due to overlap in signs and symptoms, it was not possible to distinguish between anaphylaxis, other hypersensitivity reactions, or an infusion reaction in all cases (see WARNINGS AND PRECAUTIONS).

Myalgia was reported in less than 1% (10/1028) of patients in the 3 mg/kg CINQAIRTM group compared to less than 1% (4/730) of patients in the placebo group.

Adverse Events in Clinical Trials Regardless of Causality

Table 1 summarizes the system organ classes of events that occurred in asthma patients receiving 3 mg/kg CINQAIR[™] every 4 weeks from controlled clinical trials, regardless of causality.

MedDRA System Organ Class	Number (%) of Patients		
	Placebo (N=730)	CINQAIR [™] 3 mg/kg (N=1028)	
Number of patients with at least 1 adverse event	589 (81)	690 (67)	
Blood and lymphatic system disorders	17 (2)	14 (1)	
Cardiac disorders	37 (5)	18 (2)	
Congenital, familial, and genetic disorders	1 (<1)	1 (<1)	
Ear and labyrinth disorders	11 (2)	16 (2)	
Endocrine disorders	2 (<1)	3 (<1)	
Eye disorders	25 (3)	19 (2)	
Gastrointestinal disorders	108 (15)	109 (11)	
General disorders and administration site conditions	80 (11)	77 (7)	
Hepatobiliary disorders	5 (<1)	5 (<1)	
Immune system disorders	16 (2)	17 (2)	
Infections and infestations	386 (53)	420 (41)	
Injury, poisoning, and procedural complications	62 (8)	69 (7)	
Investigations	59 (8)	73 (7)	
Metabolism and nutrition disorders	33 (5)	37 (4)	
Musculoskeletal and connective tissue disorders	83 (11)	106 (10)	
Neoplasms benign, malignant, and unspecified (including cysts and polyps)	4 (<1)	13 (1)	
Nervous system disorders	113 (15)	123 (12)	
Psychiatric disorders	21 (3)	21 (2)	
Renal and urinary disorders	13 (2)	12 (1)	
Reproductive system and breast disorders	12 (2)	7 (<1)	
Respiratory, thoracic, and mediastinal disorders	352 (48)	320 (31)	
Skin and subcutaneous tissue disorders	70 (10)	71 (7)	
Vascular disorders	19 (3)	32 (3)	

 Table 1 - Adverse Events by System Organ Class and Treatment Group Regardless of

 Causality in Placebo-Controlled Asthma Studies

MedDRA=Medical Dictionary for Regulatory Activities

The most common adverse events (>5%) in all of the sponsor's clinical studies (N=2187, including non-asthma studies and uncontrolled studies) were asthma, back pain, bronchitis, cough, headache, influenza, nasopharyngitis, oropharyngeal pain, rhinitis allergic, sinusitis, and upper respiratory tract infection.

The incidence of the above adverse events in the placebo-controlled asthma studies was lower than or similar to that in $CINQAIR^{TM}$ -treated patients compared to placebo-treated patients.

Malignancies

In placebo-controlled trials, 6/1028 (<1%) patients receiving 3 mg/kg CINQAIRTM had at least 1 malignant neoplasm reported compared to 2/730 (<1%) patients in the placebo group. In the long-term, open-label study, 15/1051 (1%) patients receiving 3 mg/kg CINQAIRTM had at least 1 malignant neoplasm reported. Overall, data did not demonstrate an association between CINQAIRTM and the risk of malignancy.

Immunogenicity

In Phase 3 placebo-controlled trials with a duration of 16 to 52 weeks, low-titer, frequently transient anti-reslizumab antibodies were detected in 53/983 (5%) asthma patients receiving CINQAIRTM at 3 mg/kg (see Clinical Pharmacology). In an open-label Phase 3 extension study, low-titer, frequently transient anti-reslizumab antibodies were detected in 49/1014 (5%) asthma patients that received 3 mg/kg CINQAIRTM for up to 36 months. Systemic exposure to reslizumab appears to be unaffected by anti-reslizumab antibodies. There was no impact of the antibodies on clinical pharmacodynamics, efficacy, or safety.

The data reflect the percentage of patients whose test results were positive for antibodies to reslizumab in specific assays. The observed incidence of antibody positivity in an assay is highly dependent on several factors, including assay sensitivity and specificity, assay methodology, sample handling, timing of sample collection, concomitant medication, and underlying disease. For these reasons, comparison of the incidence of antibodies to reslizumab with the incidence of antibodies to other products may not be meaningful and may be misleading.

DRUG INTERACTIONS

Formal drug interaction studies have not been performed with $CINQAIR^{TM}$ (reslizumab) (see ACTION AND CLINICAL PHARMACOLOGY).

 $CINQAIR^{TM}$ has not been studied in patients receiving live vaccines. Avoid use of live vaccines in patients receiving $CINQAIR^{TM}$.

DOSAGE AND ADMINISTRATION

Dosing Considerations

 $CINQAIR^{M}$ (reslizumab) is for intravenous infusion only. **Do not administer as an intravenous push or bolus.**

<u>General</u>

 $\overline{\text{CINQAIR}}^{\text{IM}}$ should be administered by a qualified healthcare professional who is experienced in the monitoring of signs and symptoms of hypersensitivity after administration of biologic agents and prepared to manage anaphylaxis that can be life-threatening (see WARNING AND PRECAUTIONS).

Recommended Dose and Dosage Adjustment

The recommended dosage regimen is 3 mg/kg every 4 weeks. CINQAIR[™] should be administered as a 20 to 50 minute intravenous infusion. The infusion must be discontinued immediately if the patient experiences a serious hypersensitivity reaction (see CONTRAINDICATIONS and WARNINGS AND PRECAUTIONS).

Pediatrics (<18 years of age)

CINQAIR^{$^{\text{IM}}$} is not indicated in patients under 18 years of age.

Geriatrics (>65 years of age)

No dosage adjustment is required for elderly patients (see ACTION AND CLINICAL PHARMACOLOGY, Pharmacokinetics, Special Populations).

Hepatic Impairment

CINQAIR[™] has not been studied in patients with hepatic impairment. Therefore, no dose recommendations can be made (see ACTION AND CLINICAL PHARMACOLOGY).

Renal Impairment

No dose adjustment is required in patients with mild or moderate renal impairment. $CINQAIR^{TM}$ has not been adequately studied in patients with severe renal impairment or end stage renal disease. Therefore, no dose recommendations can be made for these patients (see ACTION AND CLINICAL PHARMACOLOGY).

Missed Dose

If $CINQAIR^{M}$ infusion is missed on the planned date, dosing should resume as soon as possible, at the indicated dose and regimen. A double dose must not be administered to make up for a missed dose.

Administration

 $CINQAIR^{M}$ is provided as a liquid solution in a single-use vial for intravenous infusion only and should be prepared by a healthcare professional using aseptic technique as follows:

Preparation of intravenous infusion

- 1. Remove CINQAIR^{TM} from the refrigerator. To minimize foaming, do not shake.
- 2. Parenteral drug products should be inspected visually for particulate matter and discoloration prior to administration. CINQAIR[™] solution is a clear to slightly hazy/opalescent, colorless to slightly yellow/yellow liquid. Since CINQAIR[™] is a protein, proteinaceous particles may be present in the solution that appear as translucent to white, amorphous particulates, some of which may have a fibrous nature. This is not unusual for proteinaceous solutions. Do not administer any solution if discolored or if foreign particulate matter is present.
- 3. Withdraw the proper volume of CINQAIR[™] from the vial(s), based on the recommended weight based dosage. CINQAIR[™] does not contain any preservatives. Any unused solution in the vial(s) must be discarded.
- Dispense syringe contents slowly into an infusion bag containing 50 mL Sterile 0.9% normal saline solution. Slow dispensing is important to minimize foaming of CINQAIR[™]. Gently invert the bag to mix the solution. Do not mix or dilute with other drugs.

- 5. It is recommended that the solution be administered immediately after preparation. If not used immediately, store diluted solutions of CINQAIR[™] refrigerated at 2° to 8°C or at room temperature up to 25°C, protected from light for up to 16 hours. The time between the preparation of CINQAIR[™] and its administration should not exceed 16 hours.
- 6. $\operatorname{CINQAIR}^{\text{TM}}$ is compatible with polyvinylchloride (PVC) or polyolefin infusion bags.

Administration instructions

- 1. If refrigerated prior to administration, allow the diluted CINQAIR[™] solution to reach room temperature.
- The diluted solution of CINQAIR[™] should be infused intravenously, over a 20 to 50 minute period. Infusion time may vary depending on the total volume to be infused as based upon patient weight. Use an infusion set with an in-line, sterile, non-pyrogenic, low-protein-binding filter (pore size of 0.22 µm).
- 3. CINQAIR[™] should be administered by a healthcare professional prepared to manage anaphylaxis (see WARNINGS AND PRECAUTIONS). Patients should be instructed to recognize symptoms of serious allergic reactions.
- 4. CINQAIR[™] should not be infused concomitantly in the same intravenous line with other agents. No physical or biochemical compatibility studies have been conducted to evaluate the co-administration of CINQAIR[™] with other agents.
- 5. Observe the patient over the duration of the infusion and for an appropriate period of time following infusion.
- 6. Upon completion of the infusion, flush the intravenous (IV) administration set with Sterile 0.9% normal saline solution to ensure that all CINQAIR[™] has been administered.
- 7. CINQAIR[™] is compatible with polyethersulfone (PES), polyvinylidene fluoride (PVDF), nylon, cellulose acetate, low-protein-binding, in-line infusion filters.

OVERDOSAGE

The highest dose of $CINQAIR^{TM}$ studied in clinical trials was 3 mg/kg. The maximum tolerated dose of $CINQAIR^{TM}$ has not been determined. The highest single dose administered intravenously was reported at 12.1 mg/kg and did not reveal any safety concern. In case of overdosage, it is recommended that the patient be monitored for any signs or symptoms of adverse effects and given appropriate symptomatic treatment.

For management of a suspected drug overdose, contact your regional Poison Control Centre.

ACTION AND CLINICAL PHARMACOLOGY Mechanism of Action

Reslizumab is an interleukin-5 (IL-5) antagonist (IgG4, kappa) that binds to IL-5 (with a dissociation constant of 81 pM), preventing IL-5 from binding to the alpha chain of the IL-5 receptor complex expressed on the eosinophil cell surface, thereby reducing the production and survival of eosinophils. Inflammation, which involves multiple cell types (eg, mast cells, eosinophils, neutrophils, macrophages, lymphocytes) and mediators (eg, histamine, eicosanoids, leukotrienes, cytokines), is believed to be an important component in the pathogenesis of asthma. The reduction of eosinophilic inflammation may play an important role in the therapeutic effect in severe eosinophilic asthma; however, the precise mechanism of reslizumab action in asthma has not been definitively established.

Pharmacodynamics

In clinical studies with CINQAIRTM 3 mg/kg, decreases in blood eosinophil counts were seen following the first dose and maintained through 52 weeks of treatment with no signs of tachyphylaxis. Figure 1 from Study I depicts the treatment effect of reslizumab 3 mg/kg in asthma patients. Mean blood eosinophil counts were $624/\mu$ L (n=244) and $696/\mu$ L (n=245) for the placebo and reslizumab treatment groups at baseline, respectively, and were $496/\mu$ L (21% reduction, n=211) and $55/\mu$ L (92% reduction, n=212) at the week 52 visit for the placebo and the CINQAIRTM treatment groups, respectively. Eosinophils began to return towards baseline in CINQAIRTM-treated patients who completed a 90-day follow-up assessment (n=35, $480/\mu$ L).

Blood eosinophil reductions were related to reslizumab serum levels, that is, the higher the reslizumab serum concentrations, the greater the reduction of blood eosinophils.

The reduction in blood eosinophil counts of reslizumab was not affected by treatment-emergent anti-reslizumab antibody (see ADVERSE REACTIONS – *immunogenicity*).

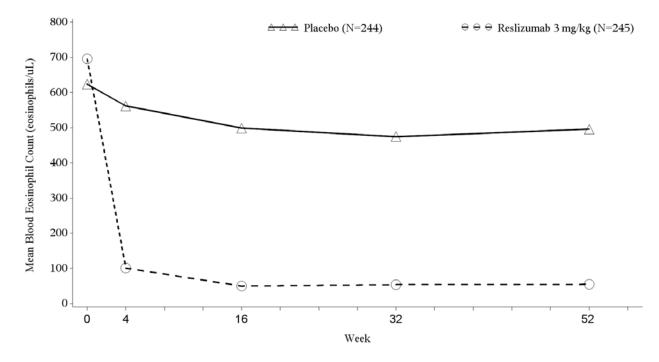


Figure 1 – Mean Blood Eosinophil Count by Treatment Group

Pharmacokinetics

The pharmacokinetics of reslizumab were characterized in healthy adults (n=130), in adults with asthma (n=438), and in other patient populations (n=206). The pharmacokinetic characteristics of reslizumab were similar across these populations. Inter-individual variability in peak and overall exposure was approximately 20% to 30%.

Peak serum concentrations were typically observed at the end of the infusion. Serum reslizumab concentrations generally declined from peak in a biphasic manner. Following multiple doses, serum concentrations of reslizumab accumulated approximately 1.5- to 1.9-fold.

Systemic exposure to reslizumab appeared to be unaffected by the presence of treatmentemergent anti-reslizumab antibodies.

Distribution

Reslizumab has a volume of distribution of approximately 5 L, suggesting minimal distribution to the extravascular tissues.

Metabolism

Similar to other monoclonal antibodies, reslizumab is believed to be degraded by enzymatic proteolysis into small peptides and amino acids. As reslizumab binds to a soluble target, linear non-target-mediated clearance is expected.

Elimination

Reslizumab clearance is approximately 7 mL/h. Reslizumab has a half-life of about 24 days.

Special Populations

No specific studies were performed to assess the impact of age, gender, race, weight, renal impairment, or hepatic impairment on the pharmacokinetics of reslizumab. The impact of these factors was assessed as part of the population pharmacokinetic analyses.

Age, Gender, and Race/Ethnicity

Population pharmacokinetic analyses indicated that there was no significant effect of age, gender, or race on the pharmacokinetics of reslizumab.

Hepatic Impairment

CINQAIR^{$^{\text{M}}$} has not been studied in patients with hepatic impairment. Most patients in the population pharmacokinetic analysis had normal liver function tests (n=766, approximately 95%) or mildly increased liver function tests (total bilirubin is above the upper limit of normal [ULN] and less than or equal to 1.5 times the ULN OR AST is greater than ULN and total bilirubin is less than or equal to the ULN; n=35, approximately 4%). No significant difference in the pharmacokinetics of reslizumab was observed across these groups.

Renal Impairment

CINQAIR[™] has not been adequately studied in patients with severe renal impairment or end stage renal disease. Population pharmacokinetic analysis indicated no significant differences in the pharmacokinetics of reslizumab between patients with normal renal function (estimated glomerular filtration rate [eGFR] greater than or equal to 90 mL/min/1.73 m²; n=294, approximately 37%), mild renal impairment (eGFR of 60 to 89 mL/min/1.73 m²; n=446, approximately 56%), or moderate renal impairment (eGFR of 30 to 59 mL/min/1.73 m²; n=63, approximately 8%).

Drug Interactions

No formal clinical studies on drug interaction with reslizumab have been conducted. Population pharmacokinetic analyses indicate that concomitant use of either leukotriene antagonist (Montelukast) or corticosteroids does not affect the pharmacokinetics of reslizumab.

STORAGE AND STABILITY

CINQAIR^{$^{\text{IM}}$} must be refrigerated at 2°C to 8°C. Do not freeze. Protect the vials from light by storage in the original package until time of use. Do not use beyond expiration date on the container.

Diluted medicinal product

The time between the dilution of CINQAIR^{TM} with Sterile 0.9% normal saline solution (at 2°C to 8°C or 25°C) and the start of IV administration should not exceed 16 hours. Use of an in-line filter in the infusion set is recommended during administration.

SPECIAL HANDLING INSTRUCTIONS

 $CINQAIR^{TM}$ (reslizumab) is supplied in single-use vials as a preservative-free, sterile (10 mg/mL) solution for intravenous infusion.

DOSAGE FORMS, COMPOSITION, AND PACKAGING

CINQAIR[™] (reslizumab) is a preservative-free, sterile aqueous solution presented as 100 mg in a single-use 10 mL glass vial. The drug product is formulated as 10 mg/mL reslizumab in 20 mM sodium acetate, 7% sucrose, pH 5.5, and is diluted in Sterile 0.9% normal saline solution prior to infusion.

PART II: SCIENTIFIC INFORMATION

PHARMACEUTICAL INFORMATION

Drug Substance

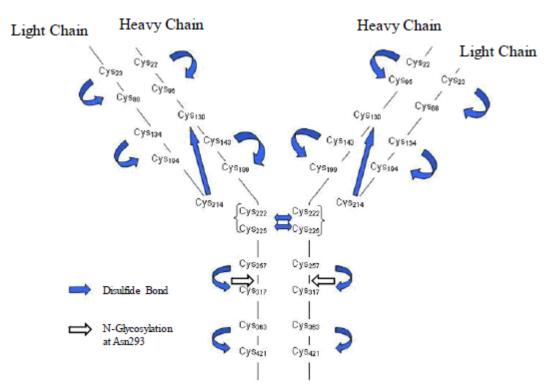
Proper name:	Reslizumab
Chemical name:	Immunoglobulin G4, anti-(human interleukin 5) (human-rat monoclonal SCH 55700 γ 4-chain), disulfide with human-rat monoclonal SCH 55700 κ light chain, dimer

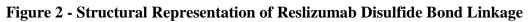
Molecular formula and molecular mass:

Reslizumab has a theoretical molecular mass of 146,776 Da with two C-terminally clipped lysine residues and two G1F glycans.

Structural formula:

Reslizumab has a characteristic IgG4 structure including two identical heavy chains and two identical light chains linked by 16 disulfide bonds (4 inter-chain disulfide bonds and 12 intra-chain disulfide bonds). Figure 2 shows the general structure with the confirmed disulfide bond linkage.





Physicochemical properties:

Reslizumab drug substance is a clear to slightly hazy/opalescent solution with a protein concentration of 10.8 - 14.0 mg/mL, and an osmolality of 230 - 290 mOsm/kg in a formulation buffer pH 5.5 ± 0.4.

Product Characteristics

CINQAIRTM (reslizumab) is a humanized IgG4 κ monoclonal antibody that binds to human interleukin-5. Reslizumab has a molecular weight of approximately 147 kDa. CINQAIRTM is produced by recombinant DNA technology in a mammalian cell expression system.

CINQAIRTM is supplied as a refrigerated, sterile, single-use, preservative-free solution for intravenous infusion. CINQAIRTM is a clear to slightly hazy/opalescent, colorless to slightly yellow/yellow liquid. Since CINQAIRTM is a protein, proteinaceous particles may be present in the solution that appear as translucent to white, amorphous particulates, some of which may have a fibrous nature. CINQAIRTM is supplied as 100 mg in a 10 mL glass vial. Each single-use vial of CINQAIRTM is formulated as 10 mg/mL reslizumab in an aqueous solution containing 2.45 mg/mL sodium acetate trihydrate, 0.12 mg/mL glacial acetic acid, and 70 mg/mL sucrose, with a pH of 5.5.

CLINICAL TRIALS

The safety and efficacy of CINQAIRTM (reslizumab) in severe eosinophilic asthma is based on the results from two, randomized, double-blind, placebo-controlled studies (Studies I and II) of 52 weeks' duration involving 953 patients 12 years of age and older (see Table 2). While patients aged 12 to 17 years were included in these trials, CINQAIRTM is not approved for use in this group (see Indication, Special population, Pediatrics).

Pivotal asthma exacerbation studies (Studies I and II) were designed to evaluate efficacy and safety of reslizumab administered intravenously 3 mg/kg once every 4 weeks in patients with moderate to severe asthma who were inadequately controlled on medium to high dose inhaled corticosteroids with or without another controller; prior stable allergen immunotherapy was allowed.

Study #	Trial Design	Dosage, Route of Administration and Duration	Study Subjects (n = number)	Mean Age (Range) (years)	Gender n (%)
Study I (3082)	Phase 3, multicenter randomized, double blind placebo- controlled, parallel-group study in patients 12 years of age and older with asthma and eosinophil ≥400µL	CINQAIR [™] Placebo 3 mg/kg IV every 4 weeks	n=245 n=244	46.6 (12-76)	Female: 303 (62) Male: 186 (38)
	eosmophin ≥400μL	52 weeks			
Study II (3083)	Phase 3, multicenter randomized, double-blind placebo-	CINQAIR [™] Placebo	n=232 n=232	46.7 (12-74)	Female: 294 (63) Male: 170 (37)
	controlled, parallel-group study in patients 12 years of age and older with asthma and eosinophil ≥400µL	3 mg/kg IV every 4 weeks 52 weeks			

Table 2 - Summary of Trial Design for Phase III Clinical Trials in Asthma

Note: 25 patients aged 12 to 17 years were enrolled in the pivotal clinical trials with reslizumab. IV=intravenous

Study Design

Studies I and II were 52-week, randomized, placebo-controlled studies in 953 patients with uncontrolled asthma who had a blood eosinophil count of at least $400/\mu$ L at screening and at least one asthma exacerbation requiring systemic corticosteroid use over the past twelve months. Maintenance oral corticosteroids (OCS) (up to 10 mg per day prednisone equivalent) and allergen immunotherapy were allowed. CINQAIRTM 3 mg/kg administered once every 4 weeks for a total of 13 doses was evaluated compared to placebo.

The primary efficacy measure for Studies I and II was the frequency of asthma exacerbations for each patient during the 52-week treatment period. An asthma exacerbation was defined as a worsening of asthma that required the following medical intervention: 1) use of systemic, or an increase in the use of inhaled, corticosteroid treatment for 3 or more days and/or 2) asthma-related emergency treatment including at least one of the following: an unscheduled visit to their healthcare professional for nebulizer treatment or other urgent treatment to prevent worsening of asthma symptoms, a visit to the emergency room for asthma-related treatment, or an asthma-related hospitalization. The medical intervention had to be corroborated with at least one of the following: 1) a decrease in forced expiratory volume in 1 second (FEV₁) by 20% or more from baseline, 2) a decrease in peak expiratory flow rate (PEFR) by 30% or more from baseline on 2 consecutive days, or 3) worsening of symptoms or other clinical signs per physician evaluation of the event.

During these studies, the percentage of patients who discontinued treatment in the CINQAIR^{$^{\text{IM}}$} 3 mg/kg group and placebo group was 11% and 12%, respectively, in Study I and 13% and 14%, respectively, in Study II. The most common reason for discontinuation of treatment was patients' withdrawal of consent (5% overall).

Patient Demographics and Baseline Characteristics

Demographics and baseline characteristics were balanced between treatment groups (see Table 3).

The majority of patients in Studies I and II in the placebo and $3 \text{ mg/kg CINQAIR}^{\text{TM}}$ groups were on medium-to-high dose inhaled corticosteroids (ICS) plus a long-acting beta agonist (LABA) at baseline (see Table 3). Oral corticosteroids at baseline were allowed. All patients continued their background asthma therapy throughout the duration of the studies.

	Study I (3082)		Study II (3083)	
Patient Characteristic	N=489		N=464	
Group	Placebo	Placebo CINQAIR TM a		CINQAIR TM a
-	n=244	n=245	n=232	n=232
Mean age	46.7	46.6	47.5	46.4
(range) (years)	(12-75)	(12-76)	(12-75)	(12-74)
Female (n [%])	161 (66)	142 (58)	150 (65)	144 (62)
Race (% White)	182 (75)	173 (71)	169 (73)	168 (72)
Long-acting beta agonist use (n [%])	207 (85)	214 (87)	192 (83)	190 (82)
OCS at baseline	40 (16)	24 (10)	18 (8)	24 (10)

Table 3 - Summary of Patient Demographics and Baseline Characteristics

^aCINQAIR[™] dose 3 mg/kg (intravenously) every 4 weeks for 52 weeks. OCS=oral corticosteroid

Study Results

The reduction in the rate of the clinically significant exacerbations of asthma was statistically significant (p<0.0001) for CINQAIRTM compared to placebo (see Table 4).

 Table 4 - Frequency of Asthma Exacerbations during the 52-Week Treatment Period

 (Randomized Set) – Studies I and II

	Treatment	Asthma	% Reduction	Rate Ratio	p-value
	Arms	Exacerbation	vs. Placebo	(95% CI)	-
	(n)	Rate Per Year			
All exacerb					
Study I	CINQAIR [™]	0.90	50%	0.5	(p<0.0001)
	3 mg/kg			(0.37, 0.67)	
	(n=245)				
	Placebo	1.80			
	(n=244)				
Study II	CINQAIR	0.86	59%	0.41	(p<0.0001)
	3 mg/kg			(0.28, 0.59)	
	(n=232)				
	Placebo	2.11			
	(n=232)				
Exacerbatio		stemic corticoster	oid treatment		
Study I		0.72	55	0.45	(p<0.0001)
	3 mg/kg			(0.33, 0.62)	
	(n=245)				
	Placebo	1.60			
	(n=244)				
Study II	CINQAIR [™]	0.65	61	0.39	(p<0.0001)
	3 mg/kg			(0.27, 0.58)	
	(n=232)				
	Placebo	1.66			
N. (The	(n=232)				

Notes: The randomized set of patients included all patients who were randomly assigned to a treatment at enrollment, regardless of whether or not a patient took any study drug.

Adjusted asthma exacerbation rates and confidence intervals, asthma exacerbations rate ratio, and confidence interval and p-value are based on Negative Binomial regression model adjusted for stratification factors (baseline usage of oral corticosteroid [yes or no] and geographical region [US or other]). CI=confidence interval

Few patients required an emergency room visit and/or hospitalization due to an asthma exacerbation during the study. The adjusted asthma exacerbation rate ratios for asthma exacerbations requiring these medical interventions indicated a lower rate in the reslizumab group compared to placebo (0.66 and 0.69 for Study I and Study II, respectively), but this difference was not statistically significant.

The effect of CINQAIRTM 3 mg/kg administered once every 4 weeks on lung function (FEV₁) further supports the efficacy of CINQAIRTM 3 mg/kg compared to placebo (see Table 5).

	it Duschile, Week 10, und	Study I	Study II
FEV ₁ (L) over 10	6 weeks		-
Placebo	Baseline mean	1.928	2.004
	Week 16 mean	2.053	2.140
	LS mean change	0.110	0.094
Reslizumab	Baseline mean	1.894	2.129
	Week 16 mean	2.117	2.364
	LS mean change	0.248	0.187
Difference	LS mean change difference	0.137	0.093
	95% CI	0.076, 0.198	0.030, 0.155
	p-value	< 0.0001	0.0037
FEV ₁ (L) over 52	2 weeks		-
Placebo	Baseline mean	1.928	2.004
	Week 52 mean	2.016	2.104
	LS mean change	0.109	0.111
Reslizumab	Baseline mean	1.894	2.129
	Week 52 mean	2.131	2.359
	LS mean change	0.235	0.201
Difference	LS mean change difference	0.126	0.090
	95% CI	0.064, 0.188	0.026, 0.153
	p-value	< 0.0001	0.0057

Table 5 - FEV₁ at Baseline, Week 16, and Week 52 by Treatment Group – Studies I and II

Notes: For overall change, inferential statistics are from mixed model repeated measures with treatment, visit, treatment by visit interaction, region, oral corticosteroids use at enrollment and sex as fixed factors, and covariates for height and baseline value and patient as a random effect. A predetermined, fixed sequence statistical testing procedure was applied to the primary and secondary variables so that the Type I error rate was controlled for multiple testing. Change over 16 weeks was included in secondary endpoints. Change over 52 weeks was not. CI=confidence interval; FEV₁=forced expiratory volume in 1 second; LS=least squares

DETAILED PHARMACOLOGY

Reslizumab binds with similar affinity to human, monkey, and mouse IL-5 (K_D values of 24, 20, and 31 pM, respectively) as determined by surface plasmon resonance (BIAcore) analysis.

Nonclinical pharmacology studies demonstrate that reslizumab is active at preventing allergen induced pulmonary lung eosinophilia in mice, rabbits, guinea pigs, and cynomolgus monkeys following single-dose administration. Reslizumab demonstrated inhibition of pulmonary eosinophilia following multiple routes of administration. The inhibitory activity of reslizumab was observed across species at doses ranging from 0.03 to 10 mg/kg.

Safety pharmacology data indicate that intravenous reslizumab given at dose levels of 25 mg/kg in cynomolgus monkeys does not elicit effects on parameters related to organ functions (cardiovascular (ECG), respiratory, neurological, ophthalmic, renal, and gastrointestinal).

TOXICOLOGY

No significant adverse effects were observed in CD-1 mice and cynomolgus monkeys administered reslizumab intravenously up to dose levels of 25 mg/kg QM for 6 months.

Carcinogenesis, Mutagenesis, and Impairment of Fertility and Reproduction

No carcinogenicity was observed in RasH2 hemizygous transgenic mice administered reslizumab intravenously up to dose levels of 516 mg/kg every 2 weeks for 6 months. Reslizumab was non-mutagenic in the *Salmonella/Escherichia coli in vitro* assay and did not cause chromosomal aberrations in human peripheral blood lymphocytes *in vitro* with and without metabolic activation.

No effects on embryo-fetal (CD-1 mice and rabbits) development and pre- and postnatal development (CD-1 mice) were observed when pregnant animals were administered a single dose of reslizumab during organogenesis on gestational days 6 and 18 and on postnatal day 14 up to dose levels of 50 mg/kg. Reslizumab was shown to cross the placenta and was also present in the milk of lactating mice following dosing during pregnancy. Levels of reslizumab were approximately 6% to 8% and 5% to 7% of maternal serum concentrations in the serum of treated offspring (postnatal day 14) and breast milk, respectively.

Fertility and mating outcomes were not affected when parental CD-1 mice were administered reslizumab intravenously on days 28 and 14 prior to mating, on the first day of mating, and 14 days post mating up to dose levels of 50 mg/kg Q2W.

REFERENCES

1 BJERMER, L., LEMIERE, C., MASPERO, J., CIESIELSKA, M., O'BRIEN, C. and ZANGRILLI, J. A randomized phase 3 study of the efficacy and safety of reslizumab in subjects with asthma with elevated eosinophils. *European Respiratory Journal*, 2014;44(Suppl 58), p. 299.

2 CASTRO, M., MATHUR, S., HARGREAVE, F., BOULET, L.P., XIE, F., YOUNG, J., WILKINS, H.J., HENKEL, T. and NAIR, P., 2011. Reslizumab for Poorly Controlled, Eosinophilic Asthma. A Randomized, Placebo-controlled Study. *American journal of respiratory and critical care medicine* 2011;184(10), pp. 1125-1132.

3 CASTRO, M., ZANGRILLI, J., WECHSLER, M.E., BATEMAN, E.D., BRUSSELLE, G.G., BARDIN, P., MURPHY, K., MASPERO, J.F., O'BRIEN, C. and KORN, S. Reslizumab for inadequately controlled asthma with elevated blood eosinophil counts: results from two multicentre, parallel, double-blind, randomised, placebo-controlled, phase 3 trials. *The Lancet Respiratory Medicine*; 2015.

4 CORREN, J., WEINSTEIN, S., JANKA, L., O'BRIEN, C. and ZANGRILLI, J. A randomized phase 3 study of reslizumab efficacy in relation to blood eosinophil levels in patients with moderate to severe asthma. *European Respiratory Journal*, 2014; 44(Suppl 58), pp. 4673.

5 KIPS, J.C., O'CONNOR, B.J., LANGLEY, S.J., WOODCOCK, A., KERSTJENS, H.A., POSTMA, D.S., DANZIG, M., CUSS, F. and PAUWELS, R.A. Effect of SCH55700, a humanized anti-human interleukin-5 antibody, in severe persistent asthma: a pilot study. *American journal of respiratory and critical care medicine*, 2003;167(12), pp. 1655-1659.

6 KIM YJ, PRUSSIN C., MARTIN B., LAW A. M. et al: Rebound eosinophilia after treatment of hypereosinophilic syndrome and eosinophilic gastroenteritis with monoclonal anti–IL-5 antibody SCH55700. *J Allergy Clin Immunol* 2004;114:pp.1449-55.

7 KLION D.A., LAW A.M., NOEL P., KIM YJ, et al. Safety and efficacy of the monoclonal anti–interleukin-5 antibody SCH55700 in the treatment of patients with hypereosinophilic syndrome. The American Society of Hematology 2004;103:pp.2939-2941

8 GARLISI C. G., KUNG T. T., WANG P, et al. Effects of chronic anti-interleukin-5 monoclonal antibody treatment in a murine model of pulmonary inflammation. *Am J Respir Cell Mol Biol* 1999;20(2):248-255.

9 ZHANG J., KUVELKAR R., MURGOLO J. N., et al. Mapping and characterization of the epitope(s) of Sch 55700, a humanized mAb, that inhibits human IL-5. *International Immunology* 1999;11(12):pp.1935-1943.

10 GREENFEDER S., UMLAND P. S., CUSS S. F., et al: Th2 cytokines and asthma. The role of interleukin-5 in allergic eosinophilic disease. *Respiratory Research* 2001; 2:pp. 71-79

11 EGAN W.R., ATHWAL D., BODMER W.M., CARTER M. J., et al. Effect of Sch 55700, a humanized monoclonal antibody to human interleukin-5, on eosinophilic responses and bronchial hyerreactivity. *Arzneim.-Forsch./Drug Res.* 1999; 49(II):pp.779-790.

READ THIS FOR SAFE AND EFFECTIVE USE OF YOUR MEDICINE

PATIENT MEDICATION INFORMATION

CINQAIRTM

(Reslizumab)

10 mg/mL Concentrate for solution for intravenous infusion

Read this carefully before you start taking $CINQAIR^{TM}$ (pronounced sink-ayr') and each time before you receive an infusion. This leaflet is a summary and will not tell you everything about this drug. Talk to your healthcare professional about your medical condition and treatment, and ask if there is any new information about $CINQAIR^{TM}$.

Serious allergic reactions (anaphylaxis) can happen right after you receive CINQAIR[™] infusion. These reactions can be life-threatening. Allergic reactions sometimes do not happen right away. Your healthcare provider will watch you during and after you receive your CINQAIR[™] infusion for any signs of reaction. Tell your healthcare provider right away if you have any of the following symptoms that may be associated with an allergic reaction: skin rash, redness, itching or swelling, fever, shivering, headache, trouble breathing, wheezing, changes in blood pressure, nausea, vomiting, and abdominal discomfort (see **What are possible side effects from using CINQAIR**[™]?)</sup>

What is CINQAIRTM used for?

CINQAIRTM is a prescription medicine used in addition to other asthma medicines for adult patients with severe eosinophilic asthma, whose symptoms are not controlled with their current asthma medicines such as medium-to-high-dose inhaled corticosteroids (ICS).

Severe eosinophilic asthma is a type of asthma in which there is a presence of eosinophils (a type of white blood cells). When added to other medicines for asthma, $CINQAIR^{TM}$ reduces the frequency of asthma attacks.

 $CINQAIR^{TM}$ is not used to treat other problems caused by eosinophils. $CINQAIR^{TM}$ is not used to treat a sudden breathing problem.

How does CINQAIRTM work?

 $CINQAIR^{TM}$ contains the active substance, reslizumab, a monoclonal antibody that blocks specific protein called interleukin-5. By blocking the action of interleukin-5, $CINQAIR^{TM}$ limits the production of more eosinophils from the bone marrow and lowers the number of eosinophils in the blood and lungs.

What are the ingredients in $CINQAIR^{TM}$?

Medicinal ingredients: Reslizumab Non-medicinal ingredients: acetic acid, sodium acetate, sucrose, and water.

CINQAIR[™] comes in the following dosage forms:

Single use vials of reslizumab (10 mg/mL) for intravenous administration.

Do not use \mathbf{CINQAIR}^{^{\mathrm{TM}}} if:

You are allergic to reslizumab or any of the ingredients in $CINQAIR^{TM}$. Check with your doctor if this may apply to you.

To help avoid side effects and ensure proper use, talk to your healthcare professional before receiving CINQAIR[™]. Talk about any health conditions or problems you may have, including if you:

- are allergic to other medicines or have other allergies (such as food allergy or seasonal allergies).
- have had similar reactions to medications of this type (monoclonal antibodies) as they can cause severe allergic reactions when injected into the body (see What are possible side effects from using CINQAIRTM?). Serious allergic reactions have occurred in patients receiving CINQAIRTM.
- are taking oral or inhaled corticosteroid medicines. **Do not suddenly stop** taking your corticosteroids once you have started CINQAIR[™]. Corticosteroids must be stopped gradually, under the supervision of your doctor.
- have or have had a parasitic infection, live in a region where infections caused by parasites are common, or if you are travelling to such a region. It is important to talk to your doctor before using CINQAIR[™], as CINQAIR[™] may weaken your resistance to such infections. Parasitic infections should be treated prior to starting treatment with CINQAIR[™].
- feel that your asthma symptoms get worse while receiving $CINQAIR^{TM}$ treatment.
- have recently received a vaccination or if you think you may need a vaccination.
- are receiving other medicines that affect your immune system.
- have any other medical conditions.

Pregnancy and breastfeeding

- If you are pregnant, think you may be pregnant, or are planning to have a baby, ask your doctor for advice before using this medicine. You should not use this medicine if you are pregnant, unless this is considered necessary by your doctor.
- If you become pregnant while being treated with CINQAIR[™] or within 5 months of stopping treatment with CINQAIR[™], tell your doctor immediately.
- It is not known if CINQAIR[™] passes into your breast milk. If you are breastfeeding or plan to breastfeed, you must check with your doctor before being treated with CINQAIR[™].

Other warnings you should know about:

 $CINQAIR^{M}$ should not be given to children and adolescents under 18 years old.

The following may interact with $CINQAIR^{TM}$:

Tell your healthcare professional about all the medicines you take, including any drugs, vitamins, minerals, natural supplements, or alternative medicines.

Know the medicines you take. Keep a list of your medicines with you to show to your healthcare provider and pharmacist when you get a new medicine.

You and your healthcare provider will discuss whether it is appropriate for you to receive $CINQAIR^{TM}$.

How to take $CINQAIR^{TM}$:

- You will be given CINQAIR[™] by a healthcare professional using a needle placed in a vein (intravenous infusion). It will take about 20 to 50 minutes to receive the full dose of CINQAIR[™].
- You will receive additional doses of CINQAIR[™] about every 4 weeks. It may take more than one dose before you see improvements in your asthma symptoms.
- Your healthcare provider will watch you closely while you are receiving CINQAIR[™] and after your infusion for signs of a reaction.
- Your healthcare provider may have you continue to use other medicines that help treat your condition.

Usual dose:

CINQAIR[™] is for intravenous infusion only. The recommended dosage regimen is 3 mg/kg every 4 weeks.

In case of drug overdose, contact your healthcare professional, hospital emergency department, or regional Poison Control Centre immediately, even if there are no symptoms.

Missed Dose:

• If you miss a scheduled dose of CINQAIR[™], ask your healthcare provider when to schedule your next treatment.

What are possible side effects from using $CINQAIR^{TM}$?

These are not all the possible side effects you may experience when taking $CINQAIR^{TM}$. If you experience any side effects not listed here, contact your healthcare professional.

Uncommon Side Effects (may affect up to 1 in 100 people):

Allergic or Infusion-related reactions

Serious allergic or infusion-related reactions can happen on the day of receiving $CINQAIR^{TM}$. Your healthcare provider will watch you closely while you are receiving $CINQAIR^{TM}$ and after your infusion for signs of a reaction. Tell your healthcare provider right away if you experience an allergic reaction or any of the following symptoms:

- skin rash, redness, itching, or swelling
- trouble breathing, wheezing
- fever, shivering
- changes in blood pressure
- headache
- nausea, vomiting, abdominal discomfort

Muscle Pain

If you have a troublesome symptom or side effect that is not listed here or becomes bad enough to interfere with your daily activities, talk to your healthcare professional.

Reporting Side Effects

You can help improve the safe use of health products for Canadians by reporting serious and unexpected side effects to Health Canada. Your report may help to identify new side effects and change the product safety information.

3 ways to report:

- Online at MedEffect;
- By calling 1-866-234-2345 (toll-free);
- By completing a Patient Side Effect Reporting Form and sending it by:
 - Fax to 1-866-678-6789 (toll-free), or
 - Mail to: Canada Vigilance Program

Health Canada, Postal Locator 0701E

Ottawa, ON

K1A 0K9

Postage paid labels and the Patient Side Effect Reporting Form are available at MedEffect.

NOTE: Contact your health professional if you need information about how to manage your side effects. The Canada Vigilance Program does not provide medical advice.

Storage: Store vials of CINQAIRTM refrigerated at 2°C to 8°C. Do not freeze.

Vials should be protected from light and stored in the original package until time of use.

Keep out of reach and sight of children.

If you want more information about $CINQAIR^{TM}$:

 Talk to your healthcare professional Find the full product monograph that is prepared for healthcare professionals and includes this Patient Medication Information by visiting the Health Canada website; Teva Canada Innovation site at http://www.tevacanadainnovation.ca or by contacting the sponsor, Teva Canada Innovation at 1-855-514-8382 through the Teva Support SolutionsTM program.

This leaflet was prepared by Teva Canada Innovation.

Last Revised: March 16, 2017

CINQAIR[™] is a trademark of Cephalon Inc., a member of the Teva Group; used under license.